Generator set data sheet



Model: C28 D5 (X-series)

Frequency: 50 Hz
Fuel type: Diesel

Spec sheet:	SS26-CPGK
Noise data sheet (open/enclosed):	ND50-OS550/ND50-CS550
Airflow data sheet:	AF50-550
Derate data sheet (open/enclosed):	DD50-OS550/DD50-CS550
Transient data sheet:	TD50-550

	Standby kVA (kW)			Prime	Prime kVA (kW)			
Fuel consumption				kVA (k				
Ratings	27.5 (2	27.5 (22)			25 (20)			
Load	1/4	1/2	3/4	Full	1/4	1/2	3/4	Full
gph	0.7	1.0	1.4	1.7	0.7	1.0	1.3	1.6
L/hr	2.8	3.8	5.2	6.5	2.7	3.6	4.8	6.0

Engine	Standby rating	Prime rating		
Engine manufacturer	Cummins	Cummins		
Engine model	X2.5G2			
Configuration	4 cycle, in-line, 3 cylind	er diesel		
Aspiration	Naturally aspirated			
Gross engine power output, kWm	27	24.37		
BMEP at set rated load, kPa	863.9	779.8		
Bore, mm	91.4			
Stroke, mm	127			
Rated speed, rpm	1500			
Piston speed, m/s	6.35			
Compression ratio	18.5:1			
Lube oil capacity, L	7.3			
Overspeed limit, rpm	1725			
Regenerative power, kW	2	2		
Governor type	Mechanical - Std	Mechanical - Std		
Starting voltage	12 Volts DC			

Fuel flow

Maximum fuel flow, L/hr	40
Maximum fuel inlet restriction, mm Hg	73.66
Maximum fuel inlet temperature, (℃)	60

Air	Standby rating	Prime rating
Combustion air, m ³ /min	2.30	2.30
Maximum air cleaner restriction, kPa	4	

Exhaust

Exhaust gas flow at set rated load, m³/min		
Exhaust gas temperature, ℃	660	660
Maximum exhaust back pressure, kPa	3.38	

Standard set-mounted radiator cooling

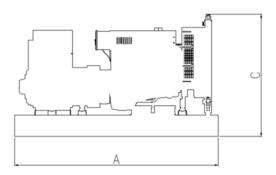
<u> </u>	
Ambient design, ℃	50
Fan load, kW _m	0.95
Coolant capacity (with radiator), L	15
Cooling system air flow, m³/sec @ 12.7mm H ₂ O	0.78
Total heat rejection, BTU/min	882
Maximum cooling air flow static restriction, mm H ₂ O	

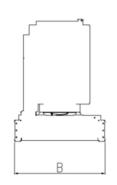
Weights*	Open	Enclosed
Unit dry weight, kgs	694.3	1014.3
Unit wet weight, kgs	716.3	1036.3

^{*} Weights represent a set with standard features. See outline drawing for weights of other configurations.

Dimensions	Length	Width	Height
Standard open set dimensions in mm	1667	930	1282
Enclosed set standard dimensions in mm	2082	987	1524

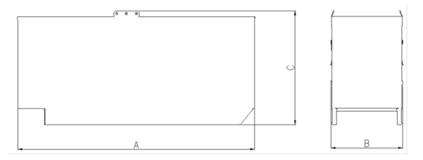
Genset outline





Open set

Enclosed set



Outlines are for illustrative purposes only. Please refer to the genset outline drawing for an exact representation of this model.

Alternator data

Connection ¹	Temp rise ^o C	Duty ²	Alternator	Voltage
3 phase	163/125	S/P	S0L2-M1	400-416V
3 phase	163/125	S/P	S0L2-P1	380V
3 phase	125/105	S/P	S0L2-P1	380-416V
1 phase	125/105	S/P	S1L2-K1	230V

Ratings definitions

Emergency Standby Power (ESP):	Limited-Time running Power (LTP):	Prime Power (PRP):	Base load (Continuous) Power (COP):
Applicable for supplying power to varying electrical load for the duration of power interruption of a reliable utility source. Emergency Standby Power (ESP) is in accordance with ISO 8528. Fuel Stop power in accordance with ISO 3046, AS 2789, DIN 6271 and BS 5514.	Applicable for supplying power to a constant electrical load for limited hours. Limited-Time Running Power (LTP) is in accordance with ISO 8528.	Applicable for supplying power to varying electrical load for unlimited hours. Prime Power (PRP) is in accordance with ISO 8528. Ten percent overload capability is available in accordance with ISO 3046, AS 2789, DIN 6271 and BS 5514.	Applicable for supplying power continuously to a constant electrical load for unlimited hours. Continuous Power (COP) in accordance with ISO 8528, ISO 3046, AS 2789, DIN 6271 and BS 5514.

Formulas for calculating full load currents:

Three phase output Single phase output

 kW x 1000
 kW x Single Phase Factor x 1000

 Voltage x 1.73 x 0.8
 Voltage

For more information contact your local Cummins distributor or visit power.cummins.com



Our energy working for you.™

©2017 Cummins Inc. All rights reserved. Cummins is a registered trademark of Cummins Inc. PowerCommand, AmpSentry, InPower and "Our energy working for you." are trademarks of Cummins Inc. Other company, product, or service names may be trademarks or service marks of others. Specifications are subject to change without notice. DS342-CPGK (8/18)

PROUDLY 100% AUSTRALIAN OWNED



ESTABLISHED 1949

VICTORIA (HEAD OFFICE) REC: 691

136 Fairbank Road, Clayton South, VIC 3169 Ph: 03 9544 4222 Fax: 03 9543 7138

NEW SOUTH WALES BRANCH REC: 261624C

1 St. James Place, Seven Hills, NSW 2147 Ph: 02 9899 6699 Fax: 02 9899 8048

QUEENSLAND BRANCH REC: 72635

31 South Pine Road, Brendale, QLD 4500 Ph: 07 3205 6333 Fax: 07 3205 6344

PO Box 5176, Clayton, VIC 3168 www.macfarlanegenerators.com.au info@macgen.com

Macfarlane Generators PTY. LTD. ACN 006 849 074 ABN 74 006 849 074