### **Generator set data sheet**



Model: C450D5 Frequency: 50 Hz Fuel type: Diesel

Spec sheet:	SS11-CPGK
Noise data sheet (open):	ND50-OS550/ND50-CS550
Airflow data sheet:	AF50-550
Derate data sheet (open):	DD50-OS550/DD50-CS550
Transient data sheet:	TD50-550

<b>Fuel consumption</b>	Standby			Prime				
	kVA (kW)	kVA (kW)			kVA (kW)			
Ratings	450(360)	450(360)			410(328)			
Load	1/4	1/4 1/2 3/4 Full			1/4	1/2	3/4	Full
US gph	6.3	11.9	17.7	24.2	5.7	10.8	15.9	21.5
L/hr	23.8	45	66.9	92	22	41	60	82

Engine	Standby rating	Prime rating		
Engine manufacturer	Cummins	·		
Engine model	QSG12-G2			
Configuration	Cast iron, 6 cylinder			
Aspiration	Turbocharged and afte	cooled		
Gross engine power output, kWm	409	371		
BMEP at set rated load, kPa	2772	2517		
Bore, mm	132	132		
Stroke, mm	144	144		
Rated speed, rpm	1500	1500		
Piston speed, m/s	7.2	7.2		
Compression ratio	17:1			
Lube oil capacity, L	34.1	34.1		
Overspeed limit, rpm	1725	1725		
Regenerative power, kW	56	56		
Governor type	Electronic	Electronic		
Starting voltage	24V Volts DC	24V Volts DC		

### **Fuel flow**

Maximum fuel flow, L/hr	182
Maximum fuel inlet restriction, mm Hg (clean filter)	304.8
Maximum fuel inlet temperature, °C	71

Air	Standby rating	Prime rating
Combustion air, L/sec	424	387
Maximum air cleaner restriction, kPa	6.2 (Dirty HD AC)	

### **Exhaust**

Exhaust gas flow at set rated load, L/sec	1029	936
Exhaust gas temperature, °C	524	507
Maximum exhaust back pressure, kPa	10.2	

# Standard set-mounted radiator cooling

Ambient design, °C	50		
Fan load, kWm	14.08		_
Coolant capacity (with radiator), L	48		
Cooling system air flow, m3/sec @ 12.7 mmH2O	7.15		_
Total heat rejection, kW	214	191	_
Maximum cooling air flow static restriction kPa	0.125		

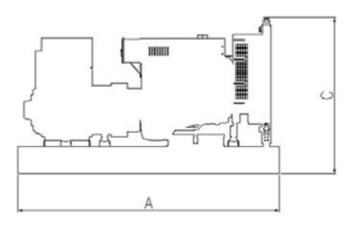
Weights*	Open	Enclosed
Unit dry weight kgs	3116	4436
Unit wet weight kgs	3799	5166

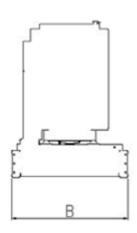
<sup>\*</sup> Weights represent a set with standard features. See outline drawing for weights of other configurations.

Dimensions	Length	Width	Height
Standard open set dimensions mm	3686	1100	2180
Enclosed set standard dimensions mm	5093	1564	2375

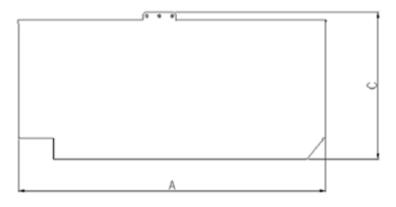
### **Genset outline**

### Open set





#### **Enclosed set**





Outlines are for illustrative purposes only. Please refer to the genset outline drawing for an exact representation of this model.

### **Alternator data**

Connection	Temp rise <sup>o</sup> C	Duty	Alternator	Voltage
Wye, 3-phase	150/125 C	S/P	S4G	190-220V and 380-440V

# **Ratings definitions**

Emergency standby power (ESP):	Limited-time running power (LTP):	Prime power (PRP):	Base load (continuous) power (COP):
Applicable for supplying power to varying electrical load for the duration of power interruption of a reliable utility source. Emergency Standby Power (ESP) is in accordance with ISO 8528. Fuel Stop power in accordance with ISO 3046, AS 2789, DIN 6271 and BS 5514.	Applicable for supplying power to a constant electrical load for limited hours. Limited Time Running Power (LTP) is in accordance with ISO 8528.	Applicable for supplying power to varying electrical load for unlimited hours. Prime Power (PRP) is in accordance with ISO 8528. Ten percent overload capability is available in accordance with ISO 3046, AS 2789, DIN 6271 and BS 5514.	Applicable for supplying power continuously to a constant electrical load for unlimited hours. Continuous Power (COP) is in accordance with ISO 8528, ISO 3046, AS 2789, DIN 6271 and BS 5514.

## Formulas for calculating full load currents:

Three phase output

Single phase output

kW x 1000 Voltage x 1.73 x 0.8 kW x Single Phase Factor x 1000

Voltage

#### Our energy working for you.™

©2017 Cummins Power Generation Inc. All rights reserved.

Cummins Power Generation and Cummins are registered trademarks of Cummins Inc. PowerCommand, AmpSentry, InPower and "Our energy working for you." are trademarks of Cummins Power Generation. Other company, product, or service names may be trademarks or service marks of others. Specifications are subject to change without notice.

D-6339-EN(2018)



PROUDLY 100% AUSTRALIAN OWNED



**ESTABLISHED 1949** 

VICTORIA (HEAD OFFICE) REC: 691

136 Fairbank Road, Clayton South, VIC 3169 Ph: 03 9544 4222 Fax: 03 9543 7138

**NEW SOUTH WALES BRANCH** REC: 261624C

1 St. James Place, Seven Hills, NSW 2147 Ph: 02 9899 6699 Fax: 02 9899 8048

**QUEENSLAND BRANCH** REC: 72635

31 South Pine Road, Brendale, QLD 4500 Ph: 07 3205 6333 Fax: 07 3205 6344

PO Box 5176, Clayton, VIC 3168 www.macfarlanegenerators.com.au info@macgen.com

Macfarlane Generators PTY. LTD. ACN 006 849 074 ABN 74 006 849 074