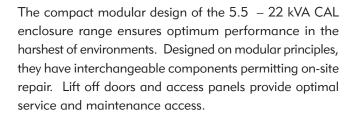


CAL Modular Acoustic Enclosure

5.5 - 22 kVA Range



Extremely durable and robust, the enclosures are designed to resist corrosion and handling damage with the ability to withstand rough handling common on many construction sites.



Developed through continuing research and development by our specialist engineers, all FG Wilson enclosures are fully weatherproof and incorporate internally mounted exhaust silencers.

The sound attenuated CAL enclosures reduce sound levels to comply with the stage II levels of the European Community Directive 2000/14/EC, effective from 3 January 2006.

Durable and Robust Construction

- High grade steel protected by powder coat paint
- Single piece roof structure
- Baseframe extends beyond enclosure protecting against handling damage
- Black finish stainless steel locks and hinges
- Zinc plated / stainless steel fasteners

Security and Safety

- Control panel viewing via large viewing window in lockable enclosure door
- Emergency stop push button mounted on enclosure exterior below control panel
- Cooling fan and battery charging alternator fully guarded
- Fuel fill and battery can only be reached via lockable access doors
- Exhaust silencing system totally enclosed for operator safety

Excellent Service and Maintenance Access

- \bullet Side hinged doors on both sides of the enclosure opening to 180°
- Side hinged doors lift off at 90°
- Removable front and rear access panels
- Coolant drain piped to baseframe, exterior to the enclosure

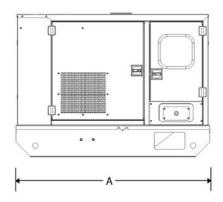
Transportability

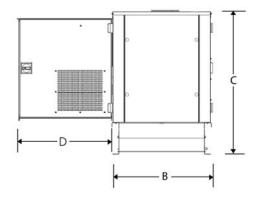
- Tested and certified single point lifting facility Optional
- Drag points on baseframe facilitating handling from both sides
- Optional base feet to aid forklift handling

Please note all noise and weight figures for the CAL enclosure are subject to change pending final verification.

| Sound Pressure Levels (dBA) – CAL | | | | | | | | | | | | | |
|-----------------------------------|------------|-------------|------------------|-------------|--------------|-------------|------------------|-------------|--------------|-------------|--------------|-------------|--------------|
| | | | 50 Hz @ 1500 RPM | | | | 60 Hz @ 1800 RPM | | | | | | |
| | 15m (50ft) | | (50ft) | 7m (23ft) | | 1m (3ft) | | 15m (50ft) | | 7m (23ft) | | 1m (3ft) | |
| Generating Set Model | | 75% Load | 100% Load | 75% Load | 100% Load | 75% Load | 100% Load | 75% Load | 100% Load | 75% Load | 100% Load | 75% Load | 100% Load |
| 3 Phase Mo | dels | | | | | | | | | | | | |
| K7.5-1 | Prime | 54.7 | 55.1 | 60.7 | 61.1 | 72.1 | 72.4 | 57.7 | 57.9 | 63.7 | 63.9 | 75.4 | 75.6 |
| | Standby | 54.8 | 55.3 | 60.8 | 61.3 | 72.2 | 72.5 | 57.7 | 58.0 | 63.7 | 64.0 | 75.4 | 75.7 |
| K9.5-1 | Prime | 55.0 | 55.6 | 61.0 | 61.6 | 72.3 | 72.8 | 57.8 | 58.1 | 63.8 | 64.1 | 75.5 | 75.9 |
| | Standby | 55.2 | 55.8 | 61.2 | 61.8 | 72.4 | 72.9 | 57.9 | 58.3 | 63.9 | 64.3 | 75.6 | 76.2 |
| K12.5-1 | Prime | 56.2 | 57.5 | 62.2 | 63.5 | 73.0 | 74.1 | 58.2 | 58.8 | 64.2 | 64.8 | 75.7 | 76.1 |
| | Standby | 56.5 | 58.3 | 62.5 | 64.3 | 73.3 | 74.9 | 58.3 | 59.1 | 64.3 | 65.1 | 75.8 | 76.3 |
| P9.5-4 | Prime | 55.5 | 56.5 | 61.5 | 62.5 | 73.1 | 74.5 | 56.9 | 56.7 | 62.9 | 62.7 | 74.4 | 74.3 |
| | Standby | 55.7 | 56.8 | 61.7 | 62.8 | 73.5 | 75.0 | 56.8 | 56.6 | 62.8 | 62.6 | 74.3 | 74.3 |
| P13.5-6 | Prime | 55.7 | 56.9 | 61.7 | 62.9 | 73.8 | 74.9 | 58.0 | 59.0 | 64.0 | 65.0 | 75.3 | 77.0 |
| | Standby | 56.1 | 57.5 | 62.1 | 63.5 | 74.1 | 75.4 | 58.3 | 59.4 | 64.3 | 65.4 | 75.7 | 77.6 |
| P18-6 | Prime | 59.3 | 59.9 | 65.3 | 65.9 | 75.8 | 76.5 | 60.6 | 61.3 | 66.6 | 67.3 | 77.9 | 78.7 |
| | Standby | 59.4 | 60.2 | 65.4 | 66.2 | 76.0 | 76.9 | 60.8 | 61.6 | 66.8 | 67.6 | 78.1 | 79.1 |
| P22-6 | Prime | 59.7 | 60.7 | 65.7 | 66.7 | 76.2 | 77.5 | 61.3 | 62.7 | 67.3 | 68.7 | 78.7 | 80.2 |
| . 22 0 | Standby | 59.9 | 61.3 | 65.9 | 67.3 | 76.6 | 78.1 | 61.7 | 63.3 | 67.7 | 69.3 | 79.1 | 81.0 |
| Single Phas | e Models | | | | | | | | | | | | |
| K6-3S | Prime | 54.7 | 55.1 | 60.7 | 61.1 | 72.1 | 72.4 | 57.7 | 57.9 | 63.7 | 63.9 | 75.4 | 75.6 |
| 110-55 | Standby | 54.8 | 55.3 | 60.8 | 61.3 | 72.2 | 72.5 | 57.7 | 58.0 | 63.7 | 64.0 | 75.4 | 75.7 |
| K7.5-1S | Prime | 55.0 | 55.6 | 61.0 | 61.6 | 72.3 | 72.8 | 57.8 | 58.1 | 63.8 | 64.1 | 75.5 | 75.9 |
| | Standby | 55.2 | 55.8 | 61.2 | 61.8 | 72.4 | 72.9 | 57.9 | 58.3 | 63.9 | 64.3 | 75.6 | 76.2 |
| K10-1S | Prime | 56.2 | 57.5 | 62.2 | 63.5 | 73.0 | 74.1 | 58.2 | 58.8 | 64.2 | 64.8 | 75.7 | 76.1 |
| | Standby | 56.5 | 58.3 | 62.5 | 64.3 | 73.3 | 74.9 | 58.3 | 59.1 | 64.3 | 65.1 | 75.8 | 76.3 |
| P7.5-4S | Prime | 55.5 | 56.5 | 61.5 | 62.5 | 73.1 | 74.5 | 56.9 | 56.7 | 62.9 | 62.7 | 74.4 | 74.3 |
| | Standby | 55.7 | 56.8 | 61.7 | 62.8 | 73.5 | 75.0 | 56.8 | 56.6 | 62.8 | 62.6 | 74.3 | 74.3 |
| P11-6S | Prime | 55.7 | 56.9 | 61.7 | 62.9 | 73.8 | 74.9 | 58.0 | 59.0 | 64.0 | 65.0 | 75.3 | 77.0 |
| | Standby | 56.1 | 57.5 | 62.1 | 63.5 | 74.1 | 75.4 | 58.3 | 59.4 | 64.3 | 65.4 | 75.7 | 77.6 |
| P14-6S | Prime | 59.3 | 59.9 | 65.3 | 65.9 | 75.8 | 76.5 | 60.6 | 61.3 | 66.6 | 67.3 | 77.9 | 78.7 |
| | Standby | 59.4 | 60.2 | 65.4 | 66.2 | 76.0 | 76.9 | 60.8 | 61.6 | 66.8 | 67.6 | 78.1 | 79.1 |
| D14 F 46 | Prime | 59.7 | 60.7 | 65.7 | 66.7 | 76.2 | 77.5 | 61.3 | 62.7 | 67.3 | 68.7 | 78.7 | 80.2 |
| P16.5-6S | Standby | 59.9 | 61.3 | 65.9 | 67.3 | 76.6 | 78.1 | 61.7 | 63.3 | 67.7 | 69.3 | 79.1 | 81.0 |

Levels in accordance with European Noise Directive (2000/14/EC).





| Dimensions and | Weights – CAL | | | | | |
|-------------------------|---------------|---------------|---------------|---------------|--------------------|---|
| Generating Set Model | A: mm (in) | B: mm (in) | C: mm (in) | D: mm (in) | Weight: kg (lb) | Fuel Tank Fillable Capacity: I (US gal) |
| 3 Phase Models | | | | | | |
| K7.5-1 | 1526 (60.1) | 876 (34.5) | 1056 (41.6) | 1160 (45.7) | 446 (983.3) | 48.0 (12.2) |
| K9.5-1 | 1526 (60.1) | 876 (34.5) | 1056 (41.6) | 1160 (45.7) | 446 (983.3) | 48.0 (12.2) |
| K12.5-1 | 1704 (67.1) | 876 (34.5) | 1264 (49.8) | 884 (34.8) | 501 (1104.5) | 55.0 (11.9) |
| P9.5-4 | 1704 (67.1) | 876 (34.5) | 1264 (49.8) | 884 (34.8) | 575 (1267.7) | 55.0 (11.9) |
| P13.5-6 | 1704 (67.1) | 876 (34.5) | 1264 (49.8) | 884 (34.8) | 650 (1433.0) | 55.0 (11.9) |
| P18-6 | 1704 (67.1) | 876 (34.5) | 1264 (49.8) | 884 (34.8) | 706 (1556.5) | 55.0 (11.9) |
| P22-6 | 1704 (67.1) | 876 (34.5) | 1264 (49.8) | 884 (34.8) | 719 (1585.1) | 55.0 (11.9) |
| Single Phase Model | s | | | | | |
| K6-3S | 1526 (60.1) | 876 (34.5) | 1056 (41.6) | 1160 (45.7) | 446 (983.3) | 48.0 (12.2) |
| K7.5-1S | 1526 (60.1) | 876 (34.5) | 1056 (41.6) | 1160 (45.7) | 446 (983.3) | 48.0 (12.2) |
| K10-1S | 1704 (67.1) | 876 (34.5) | 1264 (49.8) | 884 (34.8) | 501 (1104.5) | 55.0 (11.9) |
| P7.5-4S | 1704 (67.1) | 876 (34.5) | 1264 (49.8) | 884 (34.8) | 575 (1267.7) | 55.0 (11.9) |
| P11-6S | 1704 (67.1) | 876 (34.5) | 1264 (49.8) | 884 (34.8) | 650 (1433.0) | 55.0 (11.9) |
| P14-6S | 1704 (67.1) | 876 (34.5) | 1264 (49.8) | 884 (34.8) | 706 (1556.5) | 55.0 (11.9) |
| P16.5-6S | 1704 (67.1) | 876 (34.5) | 1264 (49.8) | 884 (34.8) | 719 (1585.1) | 55.0 (11.9) |

Note: Net Weight with lube oil and coolant, no fuel. Clearance required both sides.

FG Wilson manufactures product in the following locations:

Northern Ireland • Brazil • China • India • USA

With headquarters in Northern Ireland, FG Wilson operates through a Global Dealer Network. To contact your local Sales Office please visit the FG Wilson website at www.FGWilson.com. FG Wilson is a trading name of Caterpillar (NI) Limited.

